

Stable and solid deck rails

- Manufactured of anodized aluminium with rubber coated center plate
- Comes with release handle to be mounted on seat top
- Top mounted or flush implementation in deck.
- Can be delivered in customized lengths
- Can be combined with two carriage wagons

The wide electrically deckrails fits the following models NorSap 1500, 1700, 2000, 2500, 3500 and MX series, the narrow version is for the NorSap 800 and 1000

Article number and Description

6250-1100UL 1100 mm long top mounted *narrow* Deck Rail for the 800/1000 series **6250-1500UL** 1500 mm

6250-2000UL 2000 mm 6250-2500UL 2500 mm

6250-3000UL 3000 mm

6251-1000UL 1100 mm long flush mounted narrow Deck Rail for the 800/1000 series

6251-1500UL 1500 mm **6251-2000UL** 2000 mm **6251-2500UL** 2500 mm

6251-3000UL 3000 mm

6350-1100UL 1100 mm long top mounted wide Deck Rail **6350-1500UL** 1500 mm

6350-2000UL 2000 mm **6350-2500UL** 2500 mm 6350-3000UL 3000 mm

6351-1100UL 1100 mm long flush mounted *wide* Deck Rail **6351-1500UL** 1500 mm

6351-2000UL 2000 mm

6351-2500UL 2500 mm 6351-3000UL 3000 mm

6354-1100UL 1100 mm long top mounted wide Deck Rail with slot and cable conveyer

6354-1500UL 1500 mm **6354-2000UL** 2000 mm

6354-2500UL 2500 mm **6354-3000UL** 3000 mm

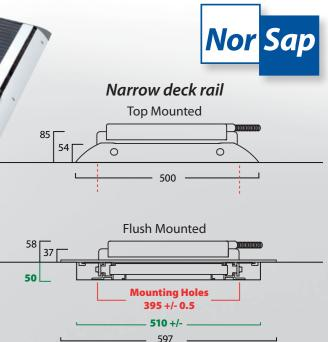
6355-1100UL 1100 mm long flush mounted wide Deck Rail with slot and cable conveyer **6355-1500UL** 1500 mm

6355-2000UL 2000 mm **6355-2500UL** 2500 mm

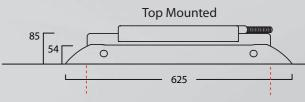
6355-3000UL 3000 mm

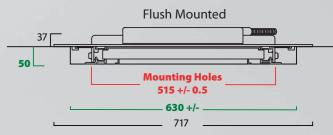
Wide top mounted deck rail

- With manual release handle from seated position.



Wide deck rail





BLACK = physical measurements of the product

RED = reccomended mounting measures

GREEN = reccomended measures of the cut out of the deck when flush option.

norsap.com